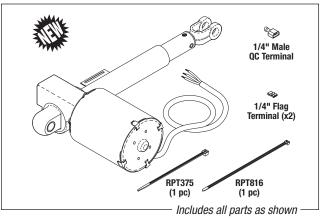
Models: 75L (411), 105, 106, 107, 111, 112, 113, 114, 116, 117, 119, 204, 222, 223, 230, 305, 306, 307, 311, 317, 318, 319, 405, 411, 411 (75L), 413, 414, 415, 417, 419, 604, 622, 623, 630, 641, 646, 647 & Evolution 75





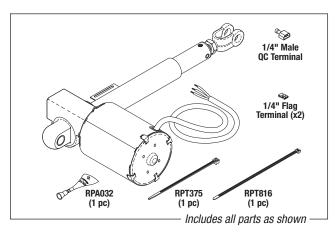
#### RPI Part #MIA272 0EM Part #002-0564-08

### **ACTUATOR (FOOT)**

- 2.7A @ 115VAC
- Also available: Brake & Coupler Kit (RPI Part #MIK167), Capacitor (RPI Part #MIC182), and Limit Switch (RPI Part #MIS175)

Fits: Foot Section

**Model:** See RPI website for Serial # breakdown of the model this part fits: 419



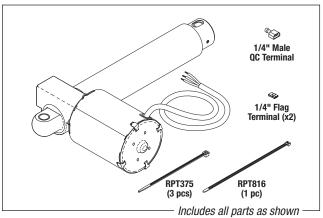
### RPI Part #MIA216 0EM Part #002-0496-00 & 002-0564-06

### **ACTUATOR (BACK)**

- 2.7A @ 115VAC
- Also available: Brake & Coupler Kit (RPI Part #MIK167) and Capacitor (RPI Part #MIC183)

Fits: Back Section

**Models:** See RPI website for Serial # breakdown of the models this part fits: 75L (411), 411 (75L), 411, 419 & Evolution 75



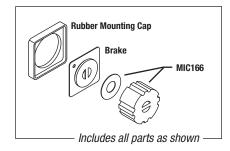
### RPI Part #MIA218 OEM Part #002-0498-00 & 002-0498-02

#### **ACTUATOR (TILT)**

- 2.7A @ 115VAC
- Also available: Brake & Coupler Kit (RPI Part #MIK167) and Capacitor (RPI Part #MIC219)

Fits: Seat Section

**Model:** See RPI website for Serial # breakdown of the models this part fits: 75L (411), 411 (75L), 411, 419 & Evolution 75



### RPI Part #MIK167 OEM Part #016-0237-00 (Brake only)

### **BRAKE & COUPLER KIT**

- This kit is for Motion Systems version motor only. (For Fasco version motor use Motor Coupler (RPI Part #MIC166)).
- Included in: Back & Foot Actuator (RPI Part #MIA164), Base & Tilt Actuator (RPI Part #MIA165), Actuator (Foot) (RPI Part #MIA215), Actuator (Back) (RPI Part #MIA216), Actuator (Tilt) (RPI Part #MIA218), and Actuator (Foot) (RPI Part #MIA272)

Fits: Only fits Back & Foot Actuator and Base & Tilt Actuator manufactured by **Motion Systems** 

**Models:** See RPI website for Serial # breakdown of the models this part fits: 75L (411), 411 (75L), 411, 419 & Evolution 75



## replacement parts industries, inc.

CALL (800) 221-9723 • FAX (818) 882-7028 • EMAIL order@rpiparts.com • WEBSITE www.rpiparts.com

**SECTION** 

**PAGE** 





### RPI Part #MIC298 0EM Part #016-0356-00

#### **GAS CYLINDER**

• See Model below for quantities required for each model serial number

Fits: Power Base Assembly Model: 414-001: All Serial #'s, Serial #BM1000 to BM1050 requires (1) Cylinder. Serial #BM1051 to present requires (2) Cylinders

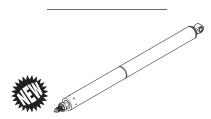


### RPI Part #MIC299 0EM Part #016-1625-00

#### **LOCKING GAS CYLINDER**

Fits: Back Assembly

Models: See RPI website for Serial # breakdown of the models this part fits: 222 & 622

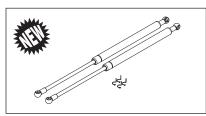


### RPI Part #MIC300 **OEM Part #016-1017-00**

### **LOCKING GAS CYLINDER**

Fits: Back Assembly

Models: See RPI website for Serial # breakdown of the models this part fits: 204 & 604



### RPI Part #MIC310 0EM Part #002-1065-00

### **GAS CYLINDER SET**

• Includes: (2) Gas Cylinders and (4) Safety

Fits: Scissor Assembly

Models: See RPI website for Serial # breakdown of the models this part fits: 230, 630, 641, 647 & **Evolution 75** 



#### **GAS CYLINDER**

- Caution Use the Support Bar (RPI Part #MIT177) to support the Table Top and the Pry Bar (RPI Part #MIT178) to safely compress the Gas Cylinder during the removal and installation process.
- This Gas Cylinder replaces the "Double Gas Cylinder" design used in older versions of these tables

Fits: Middle Member and Chassis Assembly Models: See RPI website for Serial # breakdown of the models this part fits: 411, 413 & 419



### RPI Part #RXB035 0EM Part #016-0131-21

#### **FLANGE BEARING**

- 12 per package
- .375" ID x .501" OD x .69" dia. x .062" Flange
- · Material: Oil embedded bronze

Fits: Foot, Seat, Back and Column Assemblies Models: See RPI website for Serial # breakdown of the models this part fits: 230, 630 & Evolution 75



### RPI Part #RXF036 **0EM Part #015-0346-40**

#### **FUSE (6.3A, 250V)** 5mm x 20mm TIME DELAY

- 5 per package
- Type: Ceramic
- · Size: 5mm dia. x 20mm lg.

Fits: Power Inlet Module

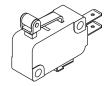
Models: See RPI website for Serial # breakdown of the models this part fits: 230, 630, 641, 647 & **Evolution 75** 

### RPI Part #MIS255 **OEM Part #015-1055-00** & 62977400

#### **LIMIT SWITCH**

- Momentary (on off)
- 0.1A @ 125VAC, SPDT
- 3/16" tabs
- Panel cutout: 1.125" x .550"

Models: See RPI website for Serial # breakdown of the models this part fits: 75L (411), 222, 223, 230, 411, 411 (75L), 622, 623, 630, 641, 646, 647 & Evolution 75

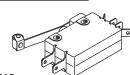


### RPI Part #MIS175 OEM Part #015-0476-00 & 015-0430-00

### **LIMIT SWITCH**

- 0.1 Amp @ 125VAC
- 3/16" Tabs

Fits: Column Assembly and Base Actuator Models: See RPI website for Serial # breakdown of the models this part fits: 75L (411), 411, 411 (75L), 413, 415, 419 & Evolution 75

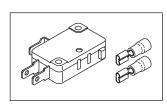


### RPI Part #MIS016 0EM Part #015-0421-00 & 015-0381-00

#### **RETURN LIMIT SWITCH**

- 20A@125/250VAC: DPDT
- 1/4" Tabs

Fits: Column Assembly and Base Actuator Models: See RPI website for Serial # breakdown of the models this part fits: 111, 112, 113, 114, 117 & 317



### RPI Part #MIS015 OEM Part #002-0101-00 & 015-0072-00

#### MICROSWITCH

- 15A @ 125/250VAC; 1/2A @ 125 VDC; 1/4A @ 250 VDC
- Includes: Switch and (2 pcs) 3/16" QD terminal (RPI Part #RPT257)
- 3/16" Tabs

Fits: Foot Control and Front Panel Category: Exam Tables & Chairs

Models: 1 See RPI website for Serial # breakdown of the models this part fits: 105, 106, 107, 117, 222, 305, 306, 307, 405, 413, 415 & 622

### RPI Part #TUS009 OEM Part #015-0650-03 **POWER SWITCH**

- Rocker switch (On-Off).
- Legend: I/O; Green lens • 20A @ 125/250VAC; DPST
- Panel Cutout: 1.185" x .874"; 1/4" Tabs

Fits: Main Housing

Models: See RPI website for Serial # breakdown of the models this part fits: 222, 223, 622 & 623



### RPI Part #MIC284 OEM Part #002-0911-04 HAND CONTROL (BASIC)

- Includes all parts as shown
- See *Note* below

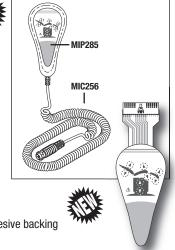
Fits: Front or rear Connection Port Models: See RPI website for Serial # breakdown of the models this part fits: 230 & Evolution 75



RPI Part #MIP285 OEM Part #015-1866-00

**MEMBRANE PANEL** 

• Size: 2.47" x 5.05"; Adhesive backing



### RPI Part #MIC286 OEM Part #002-0911-02 HAND CONTROL

- (PROGRAMMABLE)
   Includes all parts as shown
- See *Note* below

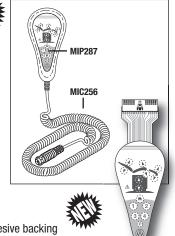
Fits: Front or Rear Connection Port Models: See RPI website for Serial # breakdown of the models this part fits: 630, 641 & Evolution 75

### Just Need The Panel?

RPI Part #MIP287 OEM Part #015-1678-00

**MEMBRANE PANEL** 

• Size: 2.47" x 5.05"; Adhesive backing



### RPI Part #MIC288 OEM Part #002-0911-01

# HAND CONTROL (NON-PROGRAMMABLE)

- Includes all parts as shown
- See *Note* below

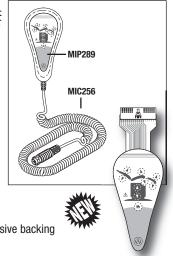
Fits: Front or Rear Connection Port Models: See RPI website for Serial # breakdown of the models this part fits: 630, 641 & Evolution 75

#### Just Need The Panel?

RPI Part #MIP289 OEM Part #015-1677-00

**MEMBRANE PANEL** 

• Size: 2.47" x 5.05"; Adhesive backing



### RPI Part #MIC290 OEM Part #002-0911-05 HAND CONTROL

### (PROGRAMMABLE WITH HEATER)

- Includes all parts as shown
- See Note below

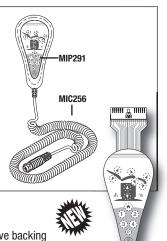
**Fits:** Front or Rear Connection Port **Model:** See RPI website for Serial # breakdown of the model this part fits: 630

### Just Need The Panel?

RPI Part #MIP291 0EM Part #015-1765-00

MEMBRANE PANEL

• Size: 2.47" x 5.05"; Adhesive backing



### RPI Part #MIC282 0EM Part #002-0911-00/ 002-0911-06

### **HAND CONTROL**

- Includes all parts as shown
- See *Note* below

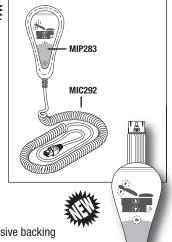
Fits: Front or Rear Connection Port Models: See RPI website for Serial # breakdown of the models this part fits: 223 & 623

### Just Need The Panel?

RPI Part #MIP283 OEM Part #015-1684-00

### MEMBRANE PANEL

Size: 2.47" x 5.05"; Adhesive backing



### RPI Part #MIC307 OEM Part #002-0624-00 HAND CONTROL

- Includes all parts as shown
- See Note below

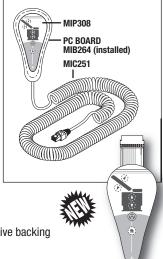
**Fits:** Front or Rear Connection Port **Model:** See RPI website for Serial # breakdown of the model this part fits: 405

### Just Need The Panel?

RPI Part #MIP308 0EM Part #015-1243-00

MEMBRANE PANEL

Size: 2.47" x 5.05"; Adhesive backing



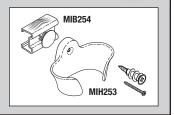
## Don't Forget the The Hand Control Holster Kit (RPI Part #MIK252)!

RPI Part #MIK252 0EM Part #002-1474-00

#### HAND CONTROL HOLSTER KIT

**Models:** See RPI website for Serial # breakdown of the models this part fits: 223, 230, 405, 411, 419, 623, 630, 641 & Evolution 75

Allow your customer to securely store, and easily access any of the hand controls shown above. Simply install an RPI Hand Control Holster Kit on the side rail of the exam chair, or on a wall near the chair. This Kit includes everything you need to quickly mount the holster and/or the side rail bracket for your customer's convenience.



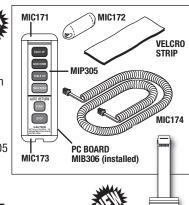


RPI Part #MIC304
0EM Part #029-0681-00
(Velcro Version)/002-0409-00
(Clin On Version)



- Includes options for both clip on and Velcro mounting.
- Includes all parts as shown
   Fits: Hand Control

**Model:** See RPI website for Serial # breakdown of the model this part fits: 405



### Just Need The Panel?

RPI Part #MIP305 OEM Part #015-0528-00

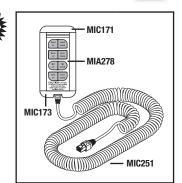
#### HAND CONTROL PANEL

- Size: 2.16" W x 8.28" lg.
- Metal backing plate
   Fits: Hand Control

RPI Part #MIC277 0EM Part #002-0499-00

### HAND CONTROL (NON-PROGRAMMABLE)

 Includes all parts as shown
 Fits: Chassis Connector
 Models: See RPI website for Serial # breakdown of the models this part fits: 411, 411 (75L), 75L (411) & Evolution 75



### Just Need The Panel?

RPI Part #MIA278 0EM Part #015-0995-00

### **CONTROL PANEL ASSEMBLY**

• Size: 2.12" x 5.11"

Fits: Hand Control Assembly

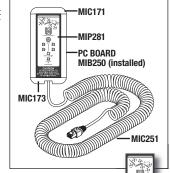


### RPI Part #MIC280 OEM Part #002-0578-00 HAND CONTROL

(PROGRAMMABLE)

Includes all parts as shown
 Fits: Chassis Connector
 Models: See RPI website for Serial #

breakdown of the models this part fits: 411 (75L), 75L (411) & Evolution 75



### Just Need The Panel?

RPI Part #MIP281 0EM Part #015-1127-00

### HAND CONTROL PANEL

- Size: 2.16" x 5.56"
- Metal backing plate

Fits: Hand Control

### RPI Part #MIB250 OEM Part #015-1066-00

#### **PC BOARD**

- Includes: Mounting hardware
- Included in: Hand Control (Programmable) (RPI Part #'s MIC248 and MIC280)
- Also available: Coiled Cord (RPI Part #MIC251)

Fits: Hand Control Case

Models: See RPI website for Serial # breakdown of the models this part fits:

75L (411), 411 (75L) & Evolution 75



### RPI Part #MIB306 0EM Part #002-0347-06

### HAND CONTROL PC BOARD

- Included in: Hand Control (RPI Part #MIC304)
- Also available: Coil Cord (RPI Part #MIC174) and Membrane Panel (RPI Part #MIP305)

Fits: Hand Control

Model: See RPI website for Serial # breakdown of the model this part fits: 405



### RPI Part #MIB309 0EM Part #015-1173-00

#### **CONTROL INLET PCB**

 Also available: Coiled Cord (RPI Part #MIC251) and Coiled Cord (Foot Control) (RPI Part #MIC293)

**its:** Chassis

Models: See RPI website for Serial # breakdown of the models this part fits:

75L (411), 411, 411 (75L) & Evolution 75

## RPI Part #MIC174 OEM Part #015-0505-03

### COILED CORD

- Length: ~ 12 ft. extended
- Included in: Hand Control (RPI Part #'s MIC168 and MIC304)

Fits: Hand Control

Models: See RPI website for Serial # breakdown of the models this part fits:

405, 411 & 417



99

### RPI Part #MIC251 OEM Part #015-0839-00

### **COILED CORD**

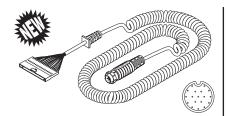
- Length: ~ 25 ft. extended
- Included in: Hand Control (Programmable) (RPI Part #'s MIC248 and MIC280), Hand Control (Non-Programmable) (RPI Part #'s MIC262 and MIC277), and Hand Control (RPI Part #MIC307)

Fits: Hand Control and Foot Control

**Models:** See RPI website for Serial # breakdown of the models this part fits: 75L (411), 319, 405, 411, 411 (75L), 419, & Evolution 75







### RPI Part #MIC256 **0EM Part #015-1675-00**

#### **COILED CORD**

- Length: ~ 14 ft. extended
- Included in: Hand Control (Basic) (RPI Part #MIC284), Hand Control (Programmable) (RPI Part #MIC286), Hand Control (Non-Programmable) (RPI Part #MIC288), and Hand Control (Programmable With Heater) (RPI Part #MIC290)
- Also available: Connection Port Harness (Short) (RPI Part #MIH257) and Connection Port Harness (Long) (RPI Part #MIH258)

Fits: Hand Control and Foot Control Models: See RPI website for Serial # breakdown of the models this part fits: 230, 630, 641, 646, 647 & Evolution 75

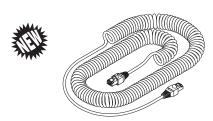


### RPI Part #MIC292 0EM Part #015-1675-04

#### **COILED CORD**

- Length: ~ 25 ft. extended
- Included in: Hand Control (RPI Part #MIC282)

Fits: Hand Control and Foot Control Models: See RPI website for Serial # breakdown of the models this part fits: 223 & 623



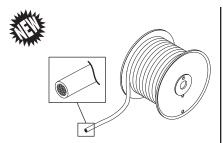
### RPI Part #MIC293 0EM Part #015-1785-00

### **COILED CORD (FOOT CONTROL)**

- Length: ~ 25 ft. extended
- One end of coiled cord is 12" long to easily fit through the foot switch case

Fits: Foot Control

Models: See RPI website for Serial # breakdown of the models this part fits: 223 & 623



### RPI Part #MIC273 **OEM Part #002-0048-00**

#### FOOT CONTROL CORD

- Sold by the foot (reel not included)
- 8 conductor #18 AWG 19/30 strands
- Colors: Black, Red, Orange, Green, Blue, White, White/Black and Red/Black
- Grey TPR jacket, UL 20234, 176°F (80°C), 600V: .54" OD cord

Fits: Foot Control and Base Assembly Models: See RPI website for Serial # breakdown of the models this part fits: 105, 106, 107, 111, 112, 113, 114, 116, 117, 119, 305, 306, 307, 311, 317, 318, 319 & Evolution 75



### RPI Part #MIH257 0EM Part #002-1110-00

### **CONNECTION PORT HARNESS (SHORT)**

- Material: 18 conductor cable; black braided sleeve; (2) 18 Pin connectors
- Length: 13"
- Also available: Connection Port Harness (Long) (RPI Part #MIH258)

Fits: Hand Control and Foot Control

Models: See RPI website for Serial # breakdown of the models this part fits: 230, 630, 641 & Evolution 75



### RPI Part #MIH258 0EM Part #002-1110-01

### **CONNECTION PORT HARNESS (LONG)**

- Material: 18 conductor cable; black braided sleeve; (2) 18 Pin connectors
- Lenath: 26"
- Also available: Connection Port Harness (Short) (RPI Part #MIH257)

Fits: Hand Control and Foot Control Models: 230, 630, 641, 647 & Evolution 75



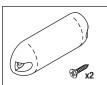
### RPI Part #MIC171 0EM Part #053-0412-00

#### TOP END CAP (CLIP ON)

- . Includes: Mounting hardware
- Included in: Hand Control (RPI Part #'s MIC168 and MIC304), Hand Control (Non-Programmable) (RPI Part #MIC277), and Hand Control (Programmable) (RPI Part
- · Also available: Top End Cap (Velcro) (RPI Part #MIC172) and Bottom End Cap (RPI Part #MIC173)

Fits: Hand Control

Models: See RPI website for Serial # breakdown of the models this part fits: 75L (411), 405, 411, 411 (75L) & Evolution 75



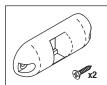
#### RPI Part #MIC172 0EM Part #053-0257-00

### **TOP END CAP (VELCRO)**

- Includes: Mounting hardware
- Included in: Hand Control (RPI Part #'s MIC168 and MIC304)
- Also available: Top End Cap (Clip On) (RPI) Part #MIC171) and Bottom End Cap (RPI Part #MIC173)

Fits: Hand Control

Models: See RPI website for Serial # breakdown of the models this part fits: 75L (411), 319, 405. 411, 411 (75L), 417 & Evolution 75



### RPI Part #MIC173 0EM Part #053-0256-00

### **BOTTOM END CAP**

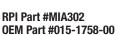
- Includes: Mounting hardware
- Included in: Hand Control (RPI Part #'s MIC168 and MIC304), Hand Control (Non-Programmable) (RPI Part #MIC277), and Hand Control (Programmable) (RPI Part #MIC280)
- Also available: Top End Cap (Clip On) (RPI Part #MIC171) and Top End Cap (Velcro) (RPI Part #MIC172)

Fits: Hand Control

Models: See RPI website for Serial # breakdown of the models this part fits: 75L (411), 319, 405, 411, 411 (75L) 417 & Evolution 75







# SWITCH ASSEMBLY (UPHOLSTERY HEATER)

- Momentary 3A @ 125/250VAC; SPDT with 9" lg. cable and (4) 1/4" male fully insulated QC terminals
- Illuminated green lens; 12 VDC lamp
- Panel cut-out: 7/8" dia.
- Includes: Mounting hardware

Fits: Chassis

Models: See RPI website for Serial # breakdown of the models

this part fits: 604, 622 & 623





RPI Part #MIA303 OEM Part #015-1759-00

# SWITCH ASSEMBLY (DRAWER HEATER)

- 3A @ 125/250 VAC; DPST with 20-1/2" Ig. cable with (2) 1/4" male fully insulated QC terminals, and (2) 1/4" female fully insulated flag QC terminals
- Illuminated white lens; 12 VDC lamp
- Panel cut-out: 7/8" dia.
- Includes: Mounting hardware

Fits: Chassis

**Models:** See RPI website for Serial # breakdown of the models this part fits: 204, 222, 223, 604, 622 & 623

## New Parts to fit Midmark® • Ritter® Exam Tables and Chairs!

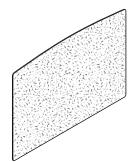
ADDRESS SERVICES REQUESTED

PRESORTED STANDARD U.S. POSTAGE PAID VAN NUYS, CA PERMIT NO. 2399

replacement parts industries, inc. 625 Cochran Street • Simi Valley, California • 93065









### STEP COVER (GREY)

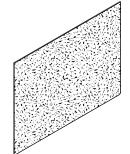
- Material: Grey slip-resistant tread with PSA backing
- Size: 12" x 17"

Fits: Step Assembly

**Models:** See RPI website for Serial # breakdown of the models

this part fits: 100, 104 & 304





RPI Part #MIC296 0EM Part #053-0048-00

### STEP COVER (BLACK)

- Material: Black slip-resistant tread with PSA backing
- Size: 12" x 16"

Fits: Step Assembly

**Category:** Exam Tables & Chairs **OEM:** MIDMARK® - RITTER

**Model:** See RPI website for Serial # breakdown of the model this part fits: 100