SECTION

PAGE

04/08

More New RPI Parts & Recap of Existing Parts for Dental Compressors

FOR MORE INFORMATION ABOUT THE PARTS LISTED IN THIS FLYER, SEE RPI'S WEBSITE: www.rpiparts.com

PRESSURE SWITCHES & VALVES



OEM Part # See Chart on Back Page

PRESSURE SWITCH

• Factory set to: Off @ 100 PSI



RPI Part #CMS053 **OEM Part #** See Chart on Back Page

PRESSURE SWITCH

• Factory set to: On @ 80 PSI; Off @ 100 PSI



RPI Part #CMS056 **OEM Part #** See Chart on Back Page

PRESSURE SWITCH

• Factory set to: On @ 80 PSI; Off @ 100 PSI



RPI Part #CMS057 **OEM Part #** See Chart on Back Page

OEM Part # See Chart on Back Page

PRESSURE SWITCH

RPI Part #CMV059

PRESSURE RELIEF VALVE

• Factory set to: On @ 80 PSI; Off @ 100 PSI Includes Pressure Relief Valve CMV059



RPI Part #CMS051

OEM Part # See Chart on Back Page

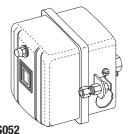
PRESSURE SWITCH

• Factory set to: Off @ 100 PSI Includes Pressure Relief Valve CMV060



RPI Part #CMV060 **OEM Part #** See Chart on Back Page

PRESSURE RELIEF VALVE



RPI Part #CMS052

OEM Part # See Chart on Back Page

PRESSURE SWITCH

• Factory set to: On @ 75 PSI; Off @ 100 PSI Includes Pressure Relief Valve CMV059



RPI Part #CMV059 **OEM Part #** See Chart on Back Page

PRESSURE RELIEF VALVE



RPI Part #CMS055

OEM Part # See Chart on Back Page

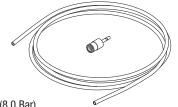
PRESSURE SWITCH

• Factory set to: On @ 90 PSI (6.2 Bar); Off @ 116 PSI (8.0 Bar) Includes Unloader Valve CMV058, 3.3' Tubing RPT670, Tube Adapter Fitting, Elbow Fitting, Quick Connect Fitting with O-Ring RP0303 & Conduit Connectors

RPI Part #CMV058

OEM Part # See Chart on Back Page

UNLOADER VALVE



RPI Part #RPT670

OEM Part # See Chart on Back Page

Sold by the foot; Reel not included



Size: .36À" ID x .504" OD x .070 C/S Material: Nitrile (Buna N); Duro: 70



O-RING (12 per package)



replacement parts industries, inc.

CALL (800) 221-9723 • FAX (818) 882-7028 • EMAIL order@rpiparts.com • WEBSITE www.rpiparts.com



PRESSURE GAUGES

RPI Part #CMG048 **OEM Part #** See Chart on Back Page PRESSURE GAUGE (160 PSI)

• 2" dial; 1/4 MPT center back mount



RPI Part #CMG050 **OEM Part #** See Chart on Back Page

PRESSURE GAUGE (230 PSI)

• 1.5" dial; 1/8-28 BSPP bottom mount



RPI Part #CMG049 **OEM Part #** See Chart on Back Page

PRESSURE GAUGE (300 PSI)

• 2" dial; 1/4 MPT bottom mount



SAFETY VALVES

RPI Part #CMV046 **OEM Part #** See Chart on Back Page

SAFETY VALVE (125 PSI)

Brass; 1/4 MPT



RPI Part #CMV047 **OEM Part #** See Chart on Back Page

SAFETY VALVE (135 PSI)

Brass; 1/4 BSP





PM GUIDE

This easy-to-use Planned Maintenance Guide for dental compressors walks you through the steps of what to look for and what to replace

at monthly and annual intervals. It's a great "leave-behind" for your customers because you can personalize it with your company name.

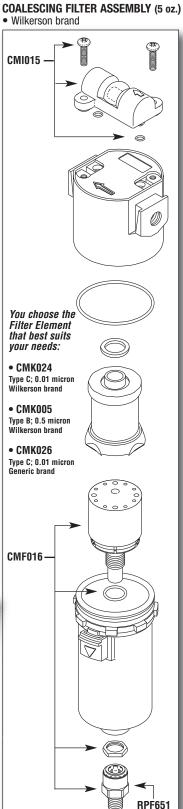
Now available on the RPI website: www.rpiparts.com Click RPI Tech Help. Select PM Guides.

COALESCING FILTER ASSEMBLIES

5 oz.

RPI Part #CMA021

OEM Part # See Chart on Back Page

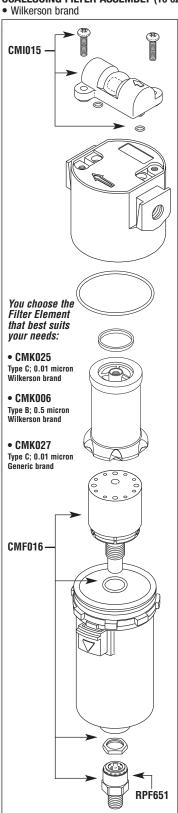


10 oz.

RPI Part #CMA022

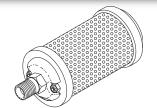
OEM Part # See Chart on Back Page

COALESCING FILTER ASSEMBLY (10 oz.)



INTAKE FILTERS (AIR)

RPI Part #CMF002 OEM Part # See Chart on Back Page AIR INTAKE FILTER (METAL STYLE)



RPI Part #CMF014

OEM Part # See Chart on Back Page

FOAM ELEMENT



RPI Part #CMF011 OEM Part # See Chart on Back Page FOAM ELEMENT



RPI Part #CMF013

OEM Part # See Chart on Back Page
FOAM ELEMENT

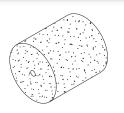


FOAM INSERT/PURGE FILTERS

RPI Part #CMF012

OEM Part # See Chart on Back Page

FOAM INSERT/PURGE FILTER



RPI Part #CMM017

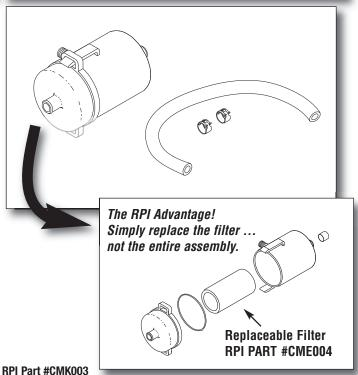
OEM Part # See Chart on Back Page

PURGE MUFFLER



RPI Part #CMM023 OEM Part # See Chart on Back Page PURGE MUFFLER

INTAKE FILER (FRESH AIR)



OEM Part # See Chart on Back Page
FRESH AIR INTAKE FILTER KIT

COOLING FANS

RPI Part #CMF019
0EM Part # See Chart on Back Page
COOLING FAN (115V)



RPI Part #CMF020 OEM Part # See Chart on Back Page COOLING FAN (230V)

COMPRESSOR OIL

COMPRESSOR OIL Includes Dispensing Tubes and Yorker Caps

RPI Part #CML001 - (1) 16 oz. Bottle OEM Part # See Chart on Back Page

RPI Part #CML045 - (12) 16 oz. Bottles OEM Part # See Chart on Back Page



Available by the bottle or by the case!

RPI PART #	DESCRIPTION	AIR Techniques	APOLLO/ Midmark	DCI/MDT McKESSON	DENTAL <i>ez</i> ®	JUN-AIR	MATRX/ Midmark	TECH WEST/ Turbine, ind.
	AIR INTAKE FILTERS							
CMF002	AIR INTAKE FILTER (METAL STYLE)	80050	PFM50955					
CMF011	FOAM ELEMENT	60043-1						
CMF013 CMF014	FOAM ELEMENT FOAM ELEMENT			3-08-0632-10			77007079	AAF-100
CMK003	FRESH AIR INTAKE FILTER KIT Includes Replaceable Filter Element (RPI Part #CME004)		PFM50955					
	COALESCING FILTER A	SSEMBLIE	S & COMP	PONENTS				
CMA021	COALESCING FILTER ASSY Wilkerson brand		ACA70305				77005010	
CMA022	COALESCING FILTER ASSY Wilkerson brand		ACA85215		645-45010	JA40815000		CFA-375
CMF016	AUTO FLOAT DRAIN Wilkerson brand		ACA85210		645-45010			
CMI015	DIFFERENTIAL PRESSURE INDICATOR Wilkerson brand		AAP85210					CI-100
CMK005	COALESCING FILTER ELEMENT Wilkerson brand (Type B)		ACA86050		648-00209	648-00209	77005010	
CMK006	COALESCING FILTER ELEMENT Wilkerson brand (Type B)		ACA86055		645-45010	JA40815000		CFE-375
CMK024	COALESCING FILTER ELEMENT Wilkerson brand (Type C)		ACA86050		648-00209	648-00209	77005005	
CMK025	COALESCING FILTER ELEMENT Wilkerson brand (Type C)		ACA86055		645-45010	JA40815000		CFE-375
CMK026	COALESCING FILTER ELEMENT Generic brand (Type C)		ACA86050		645-00209	648-00209	77005005	
CMK027	COALESCING FILTER ELEMENT Generic brand (Type C)		ACA86055		645-45010	JA40815000		CFE-375
RPF651	ADAPTER FITTING Fits Auto Float Drain		ACA85210		645-45010			
	COOLING FANS							
CMF019	COOLING FAN (115VAC)	41060	SEA95535	3-08-0578-10	5451400	JA5445400		CF-115
CMF020	COOLING FAN (230VAC)	80516	SEA95540	3-08-0563-10	5451500	JA5445000		CF-230
	COMPRESSOR OIL							
CML001	COMPRESSOR OIL (1) 10 oz. Bottle	60051	ACA85921	3-08-0084-30	64651001		77000220	CO-100
CML045	COMPRESSOR OIL (12) 16 oz. Bottles	60051	ACA85922	3-08-0084-30	64651001		77000220	CO-100
NEW ?	PRESSURE GAUGES							
CMG048	PRESSURE GAUGE (160 PSI)	60011	PCA70400				77005012	CPG-250
CMG049	PRESSURE GAUGE (300 PSI) 1/4 M°T bottom mount	No OEM Part # Available	No OEM Part # Available	No OEM Part # Available	No OEM Part # Available	No OEM Part # Available	No OEM Part # Available	No OEM Part # Available
CMG050	PRESSURE GAUGE (230 PSI)					JA5130000		
A A DET	PRESSURE SWITCHES							
CMS051	PRESSURE SWITCH		ECS10445					
CMS052 CMS053	PRESSURE SWITCH PRESSURE SWITCH		ECS10455					PCS-3
CMS054	PRESSURE SWITCH					JA5074800		
CMS055	PRESSURE SWITCH					JA5075200		
CMS056	PRESSURE SWITCH	85465						
RPO303	PRESSURE SWITCH O-RING (12/pkg)	60016				No OEM Part #		
RPT670	TUBING (6mm OD Black Poly.) (Sold by the foot)					Available No OEM Part # Available		
	PURGE FILTERS & MU	IFFLERS				Availabio		
CMF012	FOAM INSERT/PURGE FILTER	-						FA-100
CMM017	PURGE MUFFLER	80330						AS-250
				1			1	PM-500
CMM023	PURGE MUFFLER							
CMM023	PURGE MUFFLER PRESSURE RELIEF VAI				ADER VAL	VE		
CMM023 CMV059	PRESSURE RELIEF VALVE	LVES, SAF No OEM Part # Available	PVV05526	No OEM Part # Available	ADER VAL	VE		
CMW059 CMV060	PRESSURE RELIEF VALVE PRESSURE RELIEF VALVE	No OEM Part # Available	PVV05526 No OEM Part # Available	No OEM Part # Available No OEM Part # Available	ADER VAL	VE		No OEM Part # Available
CMM023 CMV059	PRESSURE RELIEF VALVE	No OEM Part #	PVV05526 No 0EM Part #	No OEM Part # Available No OEM Part #	ADER VAL	VE JA5417000	77005020	No OEM Part #